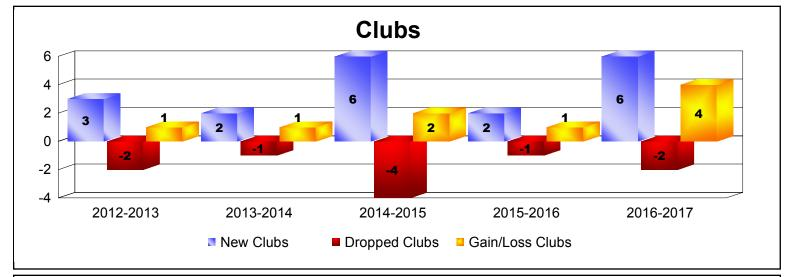
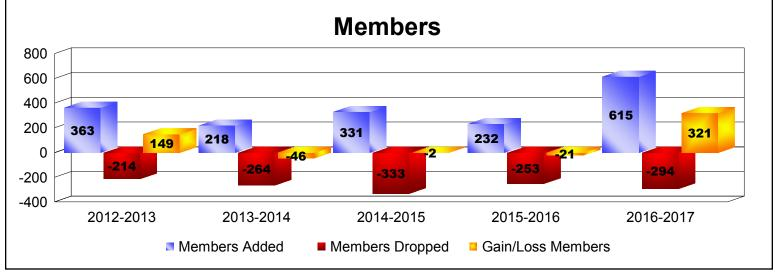
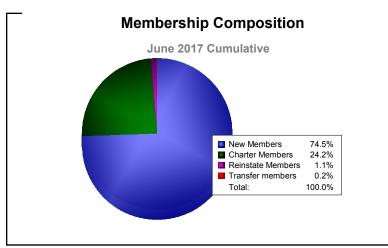
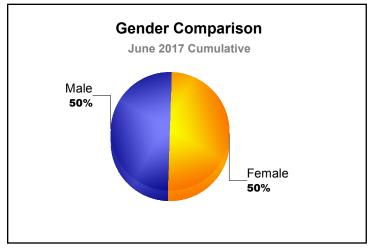
District H 4 As of June 2017 Cumulative

Year	New Clubs	Dropped Clubs	Gain/ Loss Clubs	New Members	Charter Members	Reinstate Members	Transfer Members	Total Member Added	Total Members Dropped	Gain/ Loss Members
2012-2013	3	-2	1	247	90	22	4	363	-214	149
2013-2014	2	-1	1	135	59	21	3	218	-264	-46
2014-2015	6	-4	2	135	185	8	3	331	-333	-2
2015-2016	2	-1	1	143	65	21	3	232	-253	-21
2016-2017	6	-2	4	458	149	7	1	615	-294	321
Average	4	-2	2	224	110	16	3	352	-272	80









MBR0065 Page 1 of 1 7/21/2017 12:49:02PM